







The STAR of the Hot Tub Industry

Over 25 years ago, it all started with a single round hot tub. Now, Nordic continues to lead the industry in providing high-quality, therapeutic, and affordable hot tubs, all proudly made in Michigan. At the heart of our mission is Nordic's STAR philosophy, ensuring every hot tub is Simple, Therapeutic, Affordable, and Reliable.

- Simple...Nordic Hot Tubs are simple to use and operate. Not a lot of bells and whistles, simply great quality.
- **Therapeutic**...Nordic Hot Tubs have DTS[™] (Dual Therapy System) with direct pressure massage and whirlpool therapy in EVERY tub for the ultimate hot water experience.
- **Affordable**...Nordic Hot Tubs are offered in 5 series so you can find the perfect hot tub at the right price making us your Perfectly Affordable Luxury!
- **Reliable**...Nordic Hot Tubs have an industry leading warranty. We use top quality components and we stand behind every Nordic Hot Tub.



Industry Leading Warranties

LIFETIME SHELL

We warrant against the loss of water through the shell caused by defect in materials and workmanship for the lifetime of the original purchaser or as long as the original purchaser owns the hot tub.

THREE YEAR COMPONENT

We warrant the electrical components, pumps, air valves, slice valves, and hot tub components against malfunction, leaking or defects in materials or workmanship for a period of three years from the original date of purchase.

FIVE YEAR HEATER

We warrant the heating element of the hot tub to be free of defects in materials and workmanship for a period of five years from the original date of purchase.

THREE YEAR NO LEAK


We warrant the hot tub to not leak for a period of three years from the original date of purchase.

TEN YEAR PERMA-WOOD CABINET


We warrant the PermaWood cabinet material to be free from defects in material and workmanship for a period of ten years from the original date of purchase.

ONE YEAR CEDAR CABINET

We warrant the natural cedar cabinet (when applicable) – to be free from defects in materials and workmanship for a period of one year from the original date of purchase.







Hydrotherapy Benefits

- **Physical & Health Benefits**: Regular use of a hot tub soothes sore muscles, improves circulation, and aids pain management, contributing to better physical well-being and muscle health.

 Additionally, hot tub hydrotherapy helps relieve symptoms of arthritis, joint pain, and fibromyalgia by promoting mobility and easing discomfort, thus enhancing overall health and quality of life.
- **Psychological Benefits**: Soaking in a hot tub can reduce stress, alleviate tension, improve sleep, which can have positive effects on mental health and emotional well-being.



Dual Therapy System

Nordic's DTS[™] Dual Therapy System combines high volume whirlpool flow and targeted direct pressure jets giving you the ultimate in hot water therapy.



HEAL...with Whirlpool Therapy and create a powerful high-volume, all-over massage to help relax muscles, reduce lactic acid and minimize swelling and soreness.



LUXURY SERIES

As the top series, the Luxury Series offers all desired features with a focus on simplicity and value. Featuring dual pump systems for exceptional hydrotherapy, along with standard Dual Therapy System™, adjustable stainless steel jetting, and Northern Light Package, this series represents top-of-the-line quality at a affordable price point.

SPORT EDITION

The Sport Edition tubs are comfortable and stylish with outstanding performance. Building on the Modern Series, featuring increased horsepower for the highest water flow available, delivering more intense and therapeutic jet pressure. These tubs also include an LED light, adjustable stainless steel jets and Dual Therapy System™ as standard features.

MODERN SERIES

The Modern Series features versatile hot tubs offering customizable seating capacity, depth, and layouts, with the flexibility for both 110V and 220V electrical hookups. Standard features include Dual Therapy System™, adjustable stainless steel jets, and an LED light.

CLASSIC SERIES

The Classic Series embodies the Nordic Passion with its iconic round hot tubs offering exclusive Dual Therapy System[™] and comfortable barrier-free seating. Standard features include adjustable stainless steel jets and an LED light, with most models convertible for 110V or 220V electrical.

ALL-IN-110V SERIES

The 110V Series offers a convenient "Plug N Play" hot tub with our exclusive Dual Therapy System™. The All-In-110V Series includes standard features typically found in top-of-the-line models, including adjustable stainless-steel jets, LED lighting, ozone, GFCI cord, and Nordic Wrap™ insulation.



Shell: Drift | Cabinet: Black





| Seating | 8 person |
|--------------------|------------------|
| Length | 96 in (244 cm) |
| Width | 84 in (213 cm) |
| Depth | 36 in (91 cm) |
| Weight (Dry) | 625 lbs (283 kg) |
| Operating Capacity | 373 gal (1412 L) |

SPECIFICATIONS

| Total Jets | 49 |
|------------|-----------------------------------|
| Volts | 220v |
| Amps | 50a |
| Lighting | Northern Light Package |
| Heater | 4kw |
| Pump | (1) 2hp & (1) 3hp Continuous Duty |
| | |



DIMENSIONS

| Seating | 6 persor |
|--------------------|-----------------|
| Length | 84 in (213 cm |
| Width | 84 in (213 cm |
| Depth | 35 in (89 cm |
| Weight (Dry) | 585 lbs (266 kg |
| Operating Capacity | 330 gal (1259 L |
| | |

SPECIFICATIONS

| Total Jets | 53 |
|------------|-----------------------------------|
| Volts | 220v |
| Amps | 50a |
| Lighting | Northern Light Package |
| Heater | 4kw |
| Pump | (1) 2hp & (1) 3hp Continuous Duty |

 $8 \,$







| DIMILIAZIONA | |
|--------------------|------------------|
| Seating | 6 person |
| Length | 84 in (213 cm) |
| Width | 84 in (213 cm) |
| Depth | 35 in (89 cm) |
| Weight (Dry) | 565 lbs (257 kg) |
| Operating Capacity | 325 gal (1155 L) |

SPECIFICATIONS

Shell: Drift | Cabinet: Black

| 01 - 011 1 0 | |
|--------------|-----------------------------------|
| Total Jets | 46 |
| Volts | 220\ |
| Amps | 50a |
| Lighting | Northern Light Package |
| Heater | 4kw |
| Pump | (1) 2hp & (1) 3hp Continuous Duty |
| | |



DIMENSIONS

| 6 person |
|------------------|
| 84 in (213 cm) |
| 84 in (213 cm) |
| 35 in (89 cm) |
| 520 lbs (236 kg) |
| 330 gal (1249 L) |
| |

SPECIFICATIONS

| 40 |
|-------------------------|
| 220v |
| 40a |
| Sidewall LED |
| 4kw |
| (1) 3hp Continuous Duty |
| |



Shell: Drift | Cabinet: Black





shallower seating option.

DIMENSIONS

| Seating | 6 person |
|--------------------|------------------|
| Length | 84 in (213 cm) |
| Width | 84 in (213 cm) |
| Depth | 35 in (89 cm) |
| Weight (Dry) | 500 lbs (227 kg) |
| Operating Capacity | 325 gal (1230 L) |

SPECIFICATIONS

| Total Jets | 38 |
|------------|-------------------------|
| Volts | 220v |
| Amps | 40a |
| Lighting | Sidewall LED |
| Heater | 4kw |
| Pump | (1) 3hp Continuous Duty |
| | |



DIMENSIONS

| Seating | 5 person |
|--------------------|------------------|
| Length | 80 in (203 cm) |
| Width | 70 in (178 cm) |
| Depth | 34 in (86 cm) |
| Weight (Dry) | 395 lbs (179 kg) |
| Operating Capacity | 250 gal (946 L) |

SPECIFICATIONS

| Total Jets | 28 |
|------------|-------------------------|
| Volts | 220v |
| Amps | 40a |
| Lighting | Footwell LED |
| Heater | 4kw |
| Pump | (1) 3hp Continuous Duty |



Shell: Shadow | Cabinet: Black



| DIMENSIONS | |
|--------------------|------------------|
| Seating | 3 person |
| Length | 84 in (213 cm) |
| Width | 62 in (157 cm) |
| Depth | 34 in (86 cm) |
| Weight (Dry) | 416 lbs (189 kg) |
| Operating Capacity | 240 gal (908 L) |

EQUIPMENT

Shell: Drift | Cabinet: Gray

| -4 | |
|------------|-------------------------|
| Total Jets | 23 |
| Volts | 220v |
| Amps | 40a |
| Lighting | Sidewall LED |
| Heater | 4kw |
| Pump | (1) 3hp Continuous Duty |
| | |



DIMENSIONS

| Seating | 2 person |
|--------------------|------------------|
| Length | 84 in (213 cm) |
| Width | 72 in (183 cm) |
| Depth | 34 in (86 cm) |
| Weight (Dry) | 352 lbs (160 kg) |
| Operating Capacity | 205 gal (776 L) |

SPECIFICATIONS

| Total Jets | 26 |
|------------|-------------------------|
| Volts | 220v |
| Amps | 40a |
| Lighting | Sidewall LED |
| Heater | 4kw |
| Pump | (1) 3hp Continuous Duty |
| | |



Shell: Shadow | Cabinet: Brown

Shell: Drift | Cabinet: Black



DIMENSIONS

| DIMENSIONS | |
|--------------------|------------------|
| Seating | 6 person |
| Length | 84 in (213 cm) |
| Width | 84 in (213 cm) |
| Depth | 35 in (89 cm) |
| Weight (Dry) | 475 lbs (215 kg) |
| Operating Capacity | 330 gal (1249 L) |

SPECIFICATIONS

| Total Jets | 32 |
|------------|----------------------------------|
| Volts | 110v / 220v (GFCI Cord Optional) |
| Amps | 20a / 40a |
| Lighting | Sidewall LED |
| Heater | 1kw on 110v / 4kw on 220v |
| Pump | (1) 2hp Continuous Duty |
| | |



DIMENSIONS

| Seating | 6 person |
|--------------------|------------------|
| _ength | 84 in (213 cm) |
| Width | 84 in (213 cm) |
| Depth | 35 in (89 cm) |
| Weight (Dry) | 470 lbs (213 kg) |
| Operating Capacity | 325 gal (1230 L) |

SPECIFICATIONS

| Total Jets | 30 |
|------------|----------------------------------|
| Volts | 110v / 220v (GFCI Cord Optional) |
| Amps | 20a / 40a |
| Lighting | Sidewall LED |
| Heater | 1kw on 110v / 4kw on 220v |
| Pump | (1) 2hp Continuous Duty |



Shell: Shadow | Cabinet: Gray





| DIMENSIONS | |
|--------------------|------------------|
| Seating | 5 person |
| Length | 80 in (203 cm) |
| Width | 70 in (178 cm) |
| Depth | 34 in (86 cm) |
| Weight (Dry) | 395 lbs (179 kg) |
| Operating Capacity | 250 gal (946 L) |

SPECIFICATIONS

| 28 |
|---------------------------|
| 110v / 220v |
| 20a / 40a |
| Footwell LED |
| 1kw on 110v / 4kw on 220v |
| (1) 2hp Continuous Duty |
| |



DIMENSIONS

| Seating | 3 person |
|--------------------|------------------|
| Length | 84 in (213 cm) |
| Width | 62 in (157 cm) |
| Depth | 34 in (86 cm) |
| Weight (Dry) | 416 lbs (189 kg) |
| Operating Capacity | 240 gal (908 L) |

SPECIFICATIONS

| otal Jets | 21 |
|-----------|---------------------------|
| olts o | 110v / 220v |
| mps | 20a / 40a |
| ighting | Sidewall LED |
| leater | 1kw on 110v / 4kw on 220v |
| ump | (1) 2hp Continuous Duty |









only available in the D'Amour MS™!

DIMENSIONS

| DIMENSIONS | |
|--------------------|------------------|
| Seating | 2 person |
| Length | 84 in (213 cm) |
| Width | 72 in (183 cm) |
| Depth | 34 in (86 cm) |
| Weight (Dry) | 352 lbs (160 kg) |
| Operating Capacity | 205 gal (776 L) |

SPECIFICATIONS

| 0 0 0 | |
|------------|---------------------------|
| Total Jets | 26 |
| Volts | 110v / 220v |
| Amps | 20a / 40a |
| Lighting | Sidewall LED |
| Heater | 1kw on 110v / 4kw on 220v |
| Pump | (1) 2hp Continuous Duty |
| | |



water immersion for maximum DTS™.

DIMENSIONS

| Seating | 2 person |
|--------------------|------------------|
| Length | 83 in (211 cm) |
| Width | 34 in (86 cm) |
| Depth | 38.5 in (98 cm) |
| Weight (Dry) | 268 lbs (122 kg) |
| Operating Capacity | 135 gal (511 L) |

SPECIFICATIONS

| 15 |
|----------------------------------|
| 110v / 220v (GFCI Cord Optional) |
| 15a / 40a |
| Sidewall LED |
| 1kw on 110v / 4kw on 220v |
| (1) 1hp Continuous Duty |
| |

MODERN



Shell: Drift | Cabinet: Brown





DIMENSIONS

| Seating | 6 person |
|--------------------|------------------|
| Diameter | 84 in (213 cm) |
| Depth | 38.5 in (98 cm) |
| Weight (Dry) | 400 lbs (181 kg) |
| Operating Capacity | 330 gal (1249 L) |

SPECIFICATIONS

| 0. 200 | |
|------------|-------------------------|
| Total Jets | 30 |
| Volts | 220v |
| Amps | 40a |
| Lighting | Footwell LED |
| Heater | 4kw |
| Pump | (1) 3hp Continuous Duty |
| | |



while providing a shallower seating option.

DIMENSIONS

| Seating | 6 person |
|--------------------|------------------|
| Diameter | 84 in (213 cm) |
| Depth | 38.5 in (89 cm) |
| Weight (Dry) | 375 lbs (170 kg) |
| Operating Capacity | 330 gal (1249 L) |

·

SPECIFICATIONS

Total Jets 21

Volts 110v / 220v (GFCI Cord Optional)

Amps 20a / 40a

Lighting Footwell LED

Heater 1kw on 110v / 4kw on 220v

Pump (1) 2hp Continuous Duty



Shell: Drift | Cabinet: Brown

Shell: Drift | Cabinet: Black



DIMENSIONS

| Seating | 6 person |
|--------------------|------------------|
| Diameter | 84 in (213 cm) |
| Depth | 35 in (89 cm) |
| Weight (Dry) | 345 lbs (156 kg) |
| Operating Capacity | 275 gal (1041 L) |

SPECIFICATIONS

| Total Jets | 22 |
|------------|----------------------------------|
| Volts | 110v / 220v (GFCI Cord Optional) |
| Amps | 20a / 40a |
| Lighting | Footwell LED |
| Heater | 1kw on 110V / 4kw on 220V |
| Pump | (1) 2hp Continuous Duty |



DIMENSIONS

| Seating | 5 person |
|--------------------|------------------|
| Diameter | 78.5 in (199 cm) |
| Depth | 35 in (89 cm) |
| Weight (Dry) | 335 lbs (152 kg) |
| Operating Capacity | 280 gal (1060 L) |
| | |

SPECIFICATIONS

| otal Jets | 21 |
|-----------|----------------------------------|
| olts/ | 110v / 220v (GFCI Cord Optional) |
| Amps | 20a / 40a |
| ighting | Footwell LED |
| leater | 1kw on 110V / 4kw on 220V |
| ump | (1) 2hp Continuous Duty |
| | |



Shell: Drift | Cabinet: Grey

Shell: Eclipse | Cabinet: Black



| Seating | 5 person |
|--------------------|------------------|
| Diameter | 78.5 in (199 cm) |
| Depth | 35 in (89 cm) |
| Weight (Dry) | 280 lbs (127 kg) |
| Operating Capacity | 280 gal (1060 L) |

SPECIFICATIONS

| Total Jets | 15 |
|------------|----------------------------------|
| Volts | 110v / 220v (GFCI Cord Optional) |
| Amps | 15a / 40a |
| Lighting | Footwell LED |
| Heater | 1kw on 110v / 4kw on 220v |
| Pump | (1) 1hp Continuous Duty |
| | |



DIMENSIONS

| Seating | 5 person |
|--------------------|------------------|
| Diameter | 78.5 in (199 cm) |
| Depth | 31 in (79 cm) |
| Weight (Dry) | 270 lbs (122 kg) |
| Operating Capacity | 266 gal (1007 L) |

SPECIFICATIONS

| Total Jets | 14 |
|------------|----------------------------------|
| Volts | 110v / 220v (GFCI Cord Optional) |
| Amps | 15a / 40a |
| Lighting | Footwell LED |
| Heater | 1kw on 110v / 4kw on 220v |
| Pump | (1) 1hp Continuous Duty |



Shell: Shadow | Cabinet: Gray





| DIMENSIONS | |
|--------------------|------------------|
| Seating | 5 person |
| Length | 80 in (203 cm) |
| Width | 70 in (178 cm) |
| Depth | 34 in (86 cm) |
| Weight (Dry) | 395 lbs (179 kg) |
| Operating Capacity | 250 gal (946 L) |

| SPECIFICATIONS | |
|----------------|---------------------------|
| Total Jets | 13 |
| Volts | 110v (GFCI Cord Included) |
| Amps | 15a |
| Lighting | Footwell LED |
| Heater | 1kw |
| Pump | (1) 1hp Continuous Duty |



| DIMENSIONS | | |
|--------------------|------------------|--|
| Seating | 3 person | |
| Length | 84 in (213 cm) | |
| Width | 62 in (157 cm) | |
| Depth | 34 in (86 cm) | |
| Weight (Dry) | 416 lbs (189 kg) | |
| Operating Capacity | 240 gal (908 L) | |

SPECIFICATIONS

| Total Jets | 13 |
|------------|---------------------------|
| Volts | 110v (GFCI Cord Included) |
| Amps | 15a |
| Lighting | Sidewall LED |
| Heater | 1kw |
| Pump | (1) 1hp Continuous Duty |
| | |



The D'Amour™ All-In-110V features deeply bucketed seats for two which allow you to feel secure while experiencing optimum DTS™. A perfect tub for alone time with a loved one or simple sanctuary from every day stress. Includes LED lighting, ozone, GFCI cord, and Nordic Wrap insulation.

The Warrior™ All-In-110V features multi-level, barrier free seating for up to six adults offering you maximum flexibility. The step-in/cool-down seat offers additional ease of entry into the hot tub while providing an additional seating depth option. Includes LED lighting, ozone, GFCI cord, and Nordic Wrap insulation.





DIMENSIONS

| Seating | 2 person |
|--------------------|------------------|
| Length | 84 in (213 cm) |
| Width | 72 in (183 cm) |
| Depth | 34 in (86 cm) |
| Weight (Dry) | 352 lbs (160 kg) |
| Operating Capacity | 205 gal (776 L) |
| | |

SPECIFICATIONS

| Total Jets | 14 |
|------------|---------------------------|
| Volts | 110v (GFCI Cord Included) |
| Amps | 15a |
| Lighting | Sidewall LED |
| Heater | 1kw |
| Pump | (1) 1hp Continuous Duty |

Shell: Shadow | Cabinet: Black



DIMENSIONS

| Seating | 6 person |
|--------------------|------------------|
| Diameter | 84 in (213 cm) |
| Depth | 38.5 in (98 cm) |
| Weight (Dry) | 375 lbs (170 kg) |
| Operating Capacity | 330 gal (1249 L) |

SPECIFICATIONS

| Total Jets | 13 |
|------------|---------------------------|
| Volts | 110v (GFCI Cord Included) |
| Amps | 15a |
| Lighting | Footwell LED |
| Heater | 1kw |
| Pump | (1) 1hp Continuous Duty |



barrier free seating for up to six adults for maximum hot water therapy. The step-in/cool-down seat offers ease of entry into the hot tub while providing an additional seating depth option. Includes LED lighting, ozone, GFCI cord, and Nordic Wrap insulation.

Shell: Drift | Cabinet: Brown



DIMENSIONS

| Seating | 6 person |
|--------------------|------------------|
| Diameter | 84 in (213 cm) |
| Depth | 35 in (89 cm) |
| Weight (Dry) | 345 lbs (156 kg) |
| Operating Capacity | 275 gal (1041 L) |

SPECIFICATIONS

| 00 | |
|------------|---------------------------|
| Total Jets | 15 |
| Volts | 110v (GFCI Cord Included) |
| Amps | 15a |
| Lighting | Footwell LED |
| Heater | 1kw |
| Pump | (1) 1hp Continuous Duty |
| | |

The Sport™ All-In-110V features barrier free seating for up to five adults offering you maximum flexibility in seating. The step-in/cool-down seat offers additional ease of entry into the hot tub while providing an additional seating depth option. Includes LED lighting, ozone, GFCI cord, and Nordic Wrap insulation.



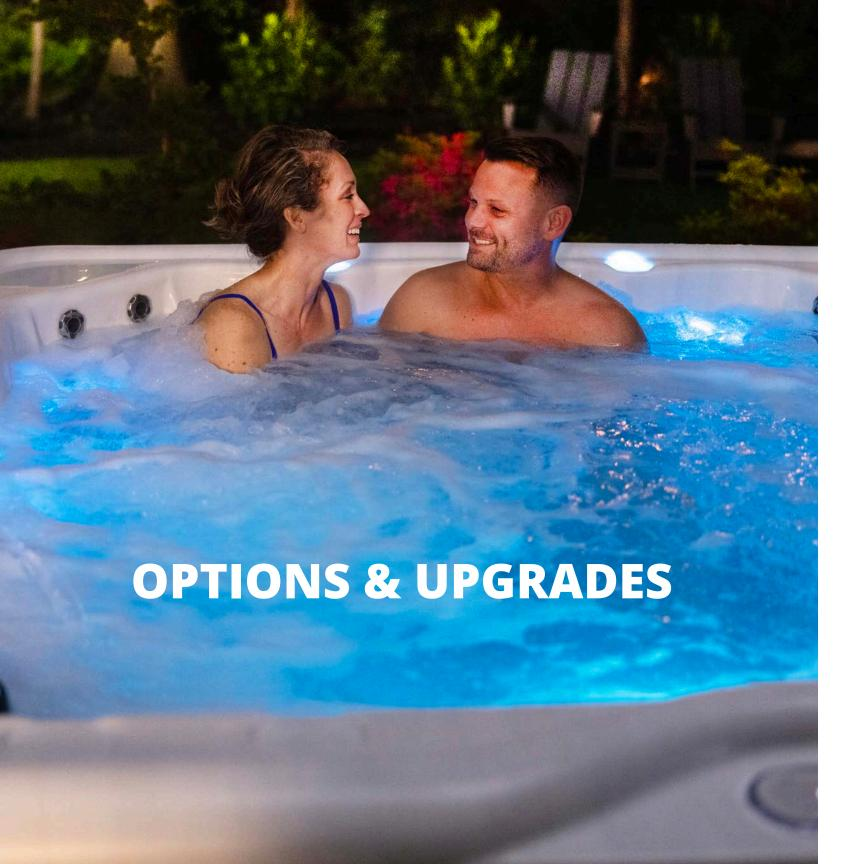


DIMENSIONS

| Seating | 5 person |
|--------------------|------------------|
| Diameter | 78.5 in (199 cm) |
| Depth | 35 in (89 cm) |
| Weight (Dry) | 280 lbs (127 kg) |
| Operating Capacity | 280 gal (1060 L) |

SPECIFICATIONS

| Total Jets | 15 |
|------------|---------------------------|
| Volts | 110v (GFCI Cord Included) |
| Amps | 15a |
| Lighting | Footwell LED |
| Heater | 1kw |
| Pump | (1) 1hp Continuous Duty |





Northern Light Package

Illuminate your space with the ultimate Northern Lighting Package featuring footwell side wall lights, LED cupholders, a Nordic Cascade waterfall with LED lighting and corner cabinet lighting.



Starlight Add-On

Enhance your Northern Light Package or Mood Light Package with the pinpoints lighting add on. (Requires NLP or MLP)



Bluetooth Audio

Bluetooth Enabled stereo system, featuring (2) 3.5" speakers in round tubs and (2) 7" speakers in square tubs for immersive sound.



Control Your Spa

Optional WiFi, an intuitive touchscreen, and a spa indicator light. Download the ControlMySpa™ app, compatible with Amazon Alexa.



Mood Lighting Package

The classic Mood Lighting Package features footwell side wall lights and sconce lighting.



Stainless Steel Banding

Enhance your round hot tub with the modern, sleek look of the stainless steel banding.



Nordic Wrap™

An eco-friendly, 2 ½" thick blanket that provides a durable, weather-resistant barrier in addition to, our standard 2 lb. density foam.



Nordic Water Care

Choose between the Nordic CLEAN™, available on all models and the Nordic PURE™, not available on Bella™ or All-In-110V™ models.



COLOR YOUR OASIS

Our Nordic Permashell™ colors, embedded in HDPE, offer rich, durable hues with an easy-to-maintain, non-skid finish. Complementing these are four Nordic Permawood™ cabinet colors, designed to enhance appearance and withstand elements. Handpicked natural cedar ensures consistent beauty and protection for your hot tub's lifetime.

Permashell[™] Colors



Permawood Cabinet Colors

Black, Brown, Gray & UPGRADE Natural Cedar



Color samples are for reference only. Actual product color may vary slightly. Nordic Products Inc. reserves the right to change any specifications without notice

| FEATURES | LUXURY SERIES | | | |
|---|---------------------------------------|----------|---------|--|
| BY SERIES | RENDEZVOUS | ENCORE | JUBILEE | |
| SPECS | | | | |
| Seating | 8 | 6 | 6 | |
| Length (inches) | 96 | 84 | 84 | |
| Width (inches) | 84 | 84 | 84 | |
| Diameter (inches) | | | | |
| Depth (inches) | 36 | 35 | 35 | |
| Dry Weight (lbs) | 625 | 585 | 565 | |
| Operating Capacity (gal) | 373 | 330 | 325 | |
| JETS | | | | |
| Total Jets | 49 | 53 | 46 | |
| 5" Nordic Star™ Directional Whirlpool | 2 | 1 | 1 | |
| 5" Nordic Star [™] Dual Rotational | 3 | 2 | 2 | |
| 3" Nordic Star [™] Directional | 11 | 11 | 9 | |
| 3" Nordic Star [™] Dual Rotational | 6 | 7 | 8 | |
| 2" Nordic Star™ Directional | 25 | 31 | 25 | |
| 2" Chrome Fixed Cluster | | | | |
| 1" Ozone Jet | 2 | 1 | 1 | |
| Nordic Cascade [™] Waterfall | 1 | 1 | 1 | |
| PUMP(S) | | | | |
| 1 hp Continuous Duty | | | | |
| 2 hp Continuous Duty | Х | Х | Х | |
| 3 hp Continuous Duty | Х | X | X | |
| OZONE SYSTEMS | | | | |
| Nordic Clean [™] Installed | OPT | OPT | OPT | |
| Nordic Pure [™] Installed | OPT | OPT | OPT | |
| LIGHTING | | | | |
| Footwell LED | | | | |
| Sidewall LED | | | | |
| Mood Lighting Package | | | | |
| Northern Lighting Package | X | Х | Х | |
| Starlight Pinpoint LED | OPT | OPT | OPT | |
| STEREO / WIFI OPTION | | | | |
| Bluetooth Stereo | OPT | OPT | OPT | |
| BP Wifi Pack w/ Spa Touch 2™ | OPT | OPT | OPT | |
| INSULATION | | | | |
| Standard 2 lb Foam | X | X | X | |
| Nordic Wrap [™] Installed | OPT | OPT | OPT | |
| VOLTS | | | | |
| 110v/15 area 6561 6ard | | | | |
| 110v/15 amp GFCI Cord | | | | |
| 110v/20 amp GFCI Cord | | | | |
| 110v/220v Convertible | \ \ \ \ \ \ \ \ \ \ \ \ \ \ \ \ \ \ \ | | \ | |
| 220v | X | X | X | |
| AMPS | | | | |
| 15 amps | | <u> </u> | | |
| 15/40 amp Convertible | | | | |
| 20/40 amp Convertible | | <u> </u> | | |
| 40 amps | | | | |
| 50 amps | Х | X | X | |

| SPORT EDITION | | | | | | |
|---------------|----------|----------|----------|----------|--|--|
| ENCORE | JUBILEE | RETREAT | STELLA | D'AMOUR | | |
| | | | | | | |
| 6 | 6 | 5 | 3 | 2 | | |
| 84 | 84 | 80 | 84 | 84 | | |
| 84 | 84 | 70 | 62 | 72 | | |
| 0.5 | 0.5 | 0.1 | 0.1 | 0.1 | | |
| 35 | 35 | 34 | 34 | 34 | | |
| 520 | 500 | 395 | 416 | 352 | | |
| 330 | 325 | 250 | 240 | 205 | | |
| 40 | 38 | 28 | 23 | 26 | | |
| 1 | 1 | 1 | 1 | 1 | | |
| 2 | 2 | 1 | 1 | 2 | | |
| 8 | 6 | 4 | 6 | | | |
| 5 | 7 | 6 | 6 | 6 | | |
| 23 | 21 | 15 | 8 | 16 | | |
| | | | | | | |
| 1 | 1 | 1 | 1 | 1 | | |
| | | | | | | |
| | | | | 1 | | |
| | | | | | | |
| Χ | X | X | X | Х | | |
| ^ | ٨ | ٨ | ٨ | ٨ | | |
| OPT | OPT | OPT | OPT | OPT | | |
| OPT | OPT | OPT | OPT | OPT | | |
| <u> </u> | <u> </u> | <u> </u> | <u> </u> | <u> </u> | | |
| | | Х | | | | |
| Χ | Х | | Χ | Х | | |
| | | | | | | |
| OPT | OPT | OPT | OPT | OPT | | |
| OPT | OPT | OPT | OPT | OPT | | |
| | | | | | | |
| OPT | OPT | OPT | OPT | OPT | | |
| OPT | OPT | OPT | OPT | OPT | | |
| V | V | V | V | V | | |
| X OPT | X OPT | X OPT | X OPT | X OPT | | |
| Oll | Oll | Oll | Oll | Oll | | |
| | | | | | | |
| | | | | | | |
| | | | | | | |
| | | | | | | |
| Χ | Х | Х | Χ | Х | | |
| | | | | | | |
| | | | | | | |
| | | | | | | |
| | | | | | | |
| X | X | Χ | Χ | Χ | | |

| MOE | ERN SER | IES | | | |
|-----------|----------|-----------|----------|----------|-------|
| ENCORE | JUBILEE | RETREAT | STELLA | D'AMOUR | BELLA |
| | | | | | |
| 6 | 6 | 5 | 3 | 2 | 2 |
| 84 | 84 | 80 | 84 | 84 | 83 |
| 84 | 84 | 70 | 62 | 72 | 34 |
| 25 | 35 | 24 | 34 | 34 | 38.5 |
| 35 475 | 470 | 34 395 | 416 | 352 | 268 |
| 330 | 325 | 250 | 240 | 205 | 135 |
| 550 | 323 | 230 | 240 | 203 | 133 |
| 32 | 30 | 28 | 21 | 26 | 15 |
| 1 | 1 | 1 | 1 | 1 | 1 |
| 2 | 2 | 1 | 1 | 2 | 2 |
| 6 | 6 | 4 | 4 | 6 | |
| 5 | 5 | 6 | 6 | | |
| 17 | 15 | 15 | 8 | 16 | |
| 4 | 4 | 4 | 4 | 4 | 10 |
| 1 | 1 | 1 | 1 | 1 | 2 |
| | | | | | |
| | | | | | Х |
| X | Х | Х | Χ | Х | Λ. |
| ,, | | - / \ | ,, | 7. | |
| | | | | | |
| OPT | OPT | OPT | OPT | OPT | OPT |
| OPT | OPT | OPT | OPT | OPT | |
| | | | | | |
| | | Х | | | |
| Χ | Х | | Χ | Х | X |
| OPT | OPT | OPT | OPT | OPT | OPT |
| OPT | OPT | OPT | OPT | OPT | OPT |
| | OII | OI I | 011 | OII | OI I |
| OPT | OPT | OPT | OPT | OPT | |
| OPT | OPT | OPT | OPT | OPT | |
| | | | | | |
| Χ | Х | Х | Χ | Х | Χ |
| OPT | OPT | OPT | OPT | OPT | OPT |
| | | | | | |
| | | | | | OPT |
| OPT | OPT | OPT | ∩PT | ODT | OPT |
| X | OPT X | OPT X | OPT X | OPT X | Х |
| Λ | | ^ | Λ | ^ | ^ |
| | | | | | |
| | | | | | |
| | | | | | Χ |
| Χ | Х | Х | Χ | Х | |
| | | | | | |
| | | | | | |

| CLASSIC SERIES | | | | | | |
|----------------|------------|--------|----------|------------|---------|--|
| CROWN XL | WARRIOR XL | CROWN | CROWN II | IMPULSE DP | IMPULSE | |
| | | | | | | |
| 6 | 6 | 6 | 5 | 5 | 5 | |
| | | | | | | |
| 84 | 84 | 84 | 78.5 | 78.5 | 78.5 | |
| 38.5 | 38.5 | 35 | 35 | 35 | 31 | |
| 400 | 375 | 345 | 335 | 280 | 270 | |
| 330 | 330 | 275 | 280 | 280 | 266 | |
| | | | | | | |
| 30 | 21 | 22 | 21 | 15 | 14 | |
| 2 | 1 | 1 3 | 1 | 1 | 1 | |
| 3 | 3 | 3 | 16 | 2 | 2 | |
| 4 | 4 | 4 | 3 | 3 | 2 | |
| 17 | 12 | 10 | | 8 | 8 | |
| | | | | | | |
| 1 | 1 | 1 | 1 | 1 | 1 | |
| | | | | | | |
| | | | | V | V | |
| | X | Χ | Χ | X | Х | |
| Χ | | Λ | Λ | | | |
| | | | | | | |
| OPT | OPT | OPT | OPT | OPT | OPT | |
| OPT | OPT | OPT | OPT | OPT | OPT | |
| | | . V | | | | |
| Χ | Х | Х | Х | X | Х | |
| OPT | OPT | OPT | OPT | OPT | OPT | |
| 011 | 011 | 011 | 011 | 011 | 011 | |
| OPT | OPT | OPT | OPT | OPT | OPT | |
| | | | | | | |
| OPT | OPT | OPT | OPT | OPT | OPT | |
| OPT | OPT | OPT | | | | |
| Χ | Х | X | X | X | Х | |
| OPT | OPT | OPT | OPT | OPT | OPT | |
| | | | | | | |
| | | | | | | |
| | | | | OPT | OPT | |
| | OPT | OPT | OPT | | \ | |
| · · | Х | Х | Χ | Χ | Х | |
| Χ | | | | | | |
| | | | | | | |
| | | | | Х | Х | |
| | Х | X | X | | | |
| Χ | | | | | | |
| | | | | | | |

| ALL-IN-110V SERIES | | | | | | | |
|--------------------|----------|----------|------------|-------|-------|--|--|
| RETREAT | STELLA | D'AMOUR | WARRIOR XL | CROWN | SPORT | | |
| | | | | | - | | |
| 5 80 | 3 84 | 2 84 | 6 | 6 | 5 | | |
| 70 | 62 | 72 | | | | | |
| 70 | 02 | 12 | 84 | 84 | 78.5 | | |
| 34 | 34 | 34 | 38.5 | 35 | 35 | | |
| 395 | 416 | 352 | 375 | 345 | 280 | | |
| 250 | 240 | 205 | 330 | 275 | 280 | | |
| | | | | | | | |
| 13 | 13 | 14 | 13 | 15 | 15 | | |
| 1 | 1 | 1 | 1 | 1 | 1 | | |
| 2 | 1 | 2 | 3 | 3 | | | |
| 3 | 2 | 6 | 4 | 4 | 2 | | |
| 6 | 6 | | 4 | 4 | 3 | | |
| | 2 | 4 | | 2 | 8 | | |
| | | | | | | | |
| 1 | 1 | 1 | 1 | 1 | 1 | | |
| | | | | | | | |
| V | V | V | V | V | V | | |
| X | Х | Х | Х | Х | Х | | |
| | | | | | | | |
| | | | | | | | |
| X | Х | Х | Х | Х | Х | | |
| | | | | | | | |
| | | | | | | | |
| Χ | | | Χ | Χ | Χ | | |
| | Х | Х | | | | | |
| | | | OPT | OPT | OPT | | |
| OPT | OPT | OPT | | | | | |
| OPT | OPT | OPT | OPT | OPT | OPT | | |
| | | 1 | | | | | |
| | | | | | | | |
| | | | | | | | |
| V | V | V | V | V | V | | |
| X | X | X | X | X | X | | |
| ^ | | | | | ^ | | |
| X | Х | Х | Х | Х | Х | | |
| X | X | X | X | X | X | | |
| | | | | | | | |
| | | | | | | | |
| | | | | | | | |
| | | | | | | | |
| Χ | Х | Χ | Х | Χ | Χ | | |
| | | | | | | | |
| | | | | | | | |
| | | | | | | | |
| | <u> </u> | <u> </u> | | | | | |

